Home Learning Reception



Name:

Week Overview


Follow the link on the website to see your teachers welcoming you to each new school day.

Every day one of your teachers will explain the English lesson to you too! Follow the link on the website. Enjoy!

Subject	Activity				
Maths	White Rose Maths				
	Building 9 & 10, Week 1 (Sessions 1 - 5)				
English	Superworm activities.				
Art	Design superhero shirt. Use the template at the back				
	or use a physical shirt to design your own				
	superhero t-shirt.				
Music	Goldilocks song				
Physical	Cutting - Goldilocks				
Development	PE with Joe Wicks at 9am on Mondays, Wednesdays				
	and Fridays (gross motor development.)				
Reading	There are e-books available online at Oxford Owl.				
	We have a class logon so that you can access				
	these:				
	Username:rssr				
	Password: RSSR				
Project	Goldilocks Curriculum Project.				
	This week instead of our usual afternoon activities,				
	we want you to focus on the project we set for you				
	last week based on the story of Goldilocks and the				
	Three Bears.				

W/C 22nd February 2021

Day 1 English



Follow the link on the website to watch Mrs. Ingrouille tell the story!

Can you remember the repeated phrases in the story?

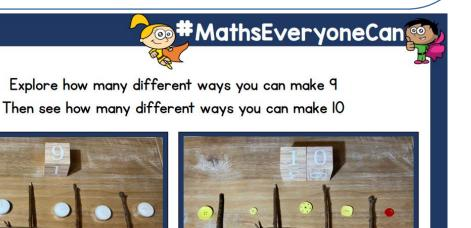
Superworm is super	
Superworm is super	_•
See him wiggle! See him	·
Hip hip hooray for	•

long squirm Superworm strong

Fill in the missing words.

Please watch the White Rose video (Session I) and look at the activity. https://whiterosemaths.com/homelearning/earlyyears/building-9-10-week-1/

Draw a picture or write down what you did.



What do you notice?
Can you spot numerals 9 and 10 in the environment?

You are in Phonics group Purple
Youtube video: Set 2 Speed Sounds
Book level: Purple
<u>Notes</u>
Handwriting practice
industry process
abcdefghijklmnopqr
stur w xyz

Revise Set 2 Special Friends: ay, ee, igh, ow, oo (zoo), oo (look), ar, or, air, ir, ou, oy

Day 1

Practise any sounds your child did not remember.

Learn/revise **Red Words** (tricky words): to, me, be, are, said, you, he, your


Art

Watch the Good morning video. It's your turn to design your own superhero T-shirt. You can either find an old shirt to decorate so you can wear it and become a superhero or you can use the template at the back of the booklet if you can't do that at home.





Day 2 English

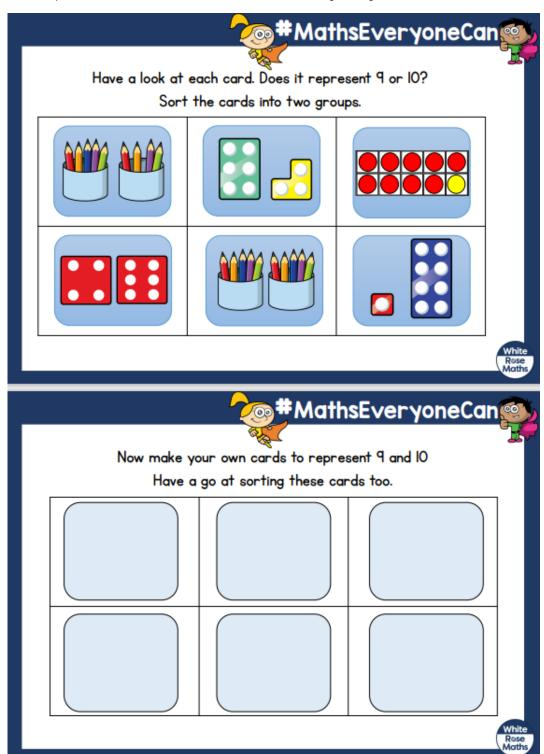


Now it's time to design your own superhero. Think about what your superhero can do. Perhaps they can fly, shoot rainbows or be invisible. Think of your own ideas.

Draw your superhero here. What will your superhero wear? Can you label your superhero e.g. arm, leg, head, foot, cape, mask

Please watch the White Rose video (Session 2) and look at the activity. https://whiterosemaths.com/homelearning/early-years/building-9-10-week-1/

Draw a picture or write down what you found.



You are in Phonics group Purple
Youtube video: Set 2 Speed Sounds
Book level: Purple
<u>Notes</u>
Handwriting practice
,
abcdefghijklmnopqr
sturw x y z

Revise Set 2 Special Friends: ay, ee, igh, ow, oo (zoo), oo (look), ar, or, air, ir, ou, oy

Practise any sounds your child did not remember.

Day 2 Hold a Sentence: I have lost my cap.

(Read the sentence, hold the sentence in your head and then write the sentence.) Remember to use a capital letter at the start of your sentence, finger spaces in between words and a full stop at the end.


Goldilocks Curriculum Project

Use this afternoon to continue working on your Goldilocks project. Have you drawn a picture of the Bears' cottage?



W/C 22nd February 2021

Day 3 English



Watch the video with someone special.

Can you remember how to write a SUPER sentence?

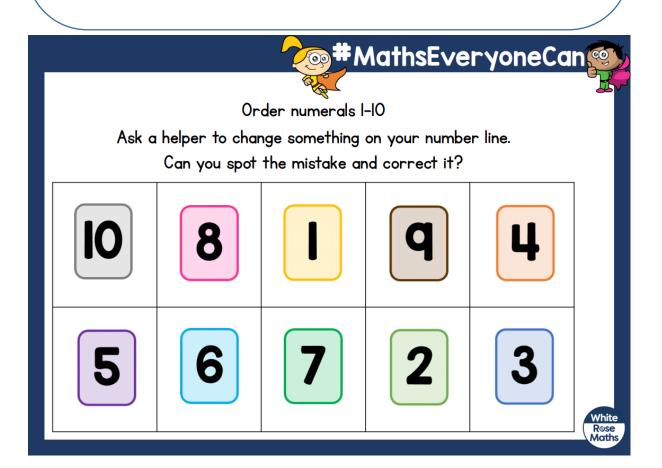
What do you need to remember?

Can you remember how to do Kung Fu punctuation?

Tell your grown up how you can improve these sentences.

mysuperheroisstrong my superhero is big My superhero can fly

Please watch the White Rose video (Session 3) and look at the activity. https://whiterosemaths.com/homelearning/early-years/building-9-10-week-1/



You are in Phonics group Purple
Youtube video: Set 2 Speed Sounds
Book level: Purple
<u>Notes</u>
Handwriting practice
The second of th
abcdefghijklmnopqr
stur w x y z

Revise Set 2 Special Friends: ay, ee, igh, ow, oo (zoo), oo (look), ar, or, air, ir, ou, oy

Practise any sounds your child did not remember.

Day 3

Hold a Sentence: The fox ran off with the hen.

Reading: Read your Purple school reading book or a Purple e-book on Oxford Owl. Remember you can read each book more than once. Look at the speed sounds and green/red storybook words at the beginning before reading and the questions and star checklist afterwards.


Goldilocks Curriculum Project

Use this afternoon to continue working on your Goldilocks project. Have you started to make your model? Did you create some characters to go inside your model?



W/C 22nd February 2021

Day 4 English



Watch the video with Mrs. Ingrouille.

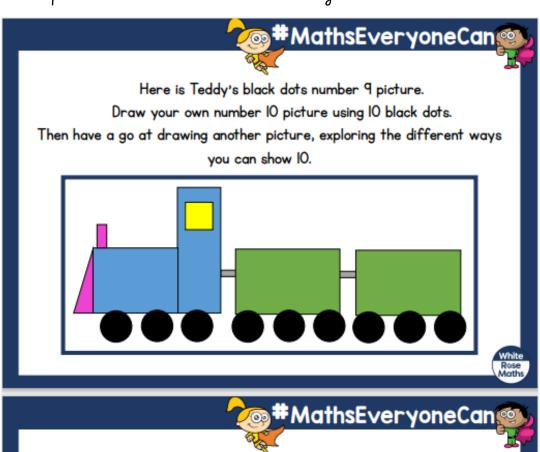
Now write a sentence about your superhero that you designed on Monday.


My supe	rhero can	L	

You can write one or more sentences about your superhero.

Please watch the White Rose video (Session 4) and look at the activity. https://whiterosemaths.com/homelearning/early-years/building-9-10-week-1/

Draw a picture or write down what you did.





You are in Phonics group Purple
Youtube video: Set 2 Speed Sounds
Book level: Purple
<u>Notes</u>
Handwriting practice
abcdefghijklmnopqr
stur w xyz

Revise Set 2 Special Friends: ay, ee, igh, ow, oo (zoo), oo (look), ar, or, air, ir, ou, oy

Practise any sounds your child did not remember.

Day 4 Reading: Read your Purple school reading book or a Purple e-book on Oxford Owl. Remember you can read each book more than once. Look at the speed sounds and green/red storybook words at the beginning before reading and the questions and star checklist afterwards.

Music

Listen to the good morning video with Mrs Ingrouille and see if you can learn the words to the Goldilocks song!




Day 5 English


Please watch the White Rose video (Session 5) and look at the activity. https://whiterasemaths.com/homelearning/earlyyears/building-9-10-week-1/

Draw a picture or write down what you did.



W/C 22nd February 2021





You are in Phonics group Purple
Youtube video: Set 2 Speed Sounds
Book level: Purple
<u>Notes</u>
Handwriting practice
The second of th
abcdefghijklmnopqr
stur w xyz

	Revise Set 2 Special Friends: ay, ee, igh, ow, oo (zoo), oo (look), ar, or, air, ir, ou, oy			
Day 5	Practise any sounds your child did not remember.			
	Revise and <u>write</u> Red Words (tricky words): to, me, be, are, said, you, he, your			

Physical Development

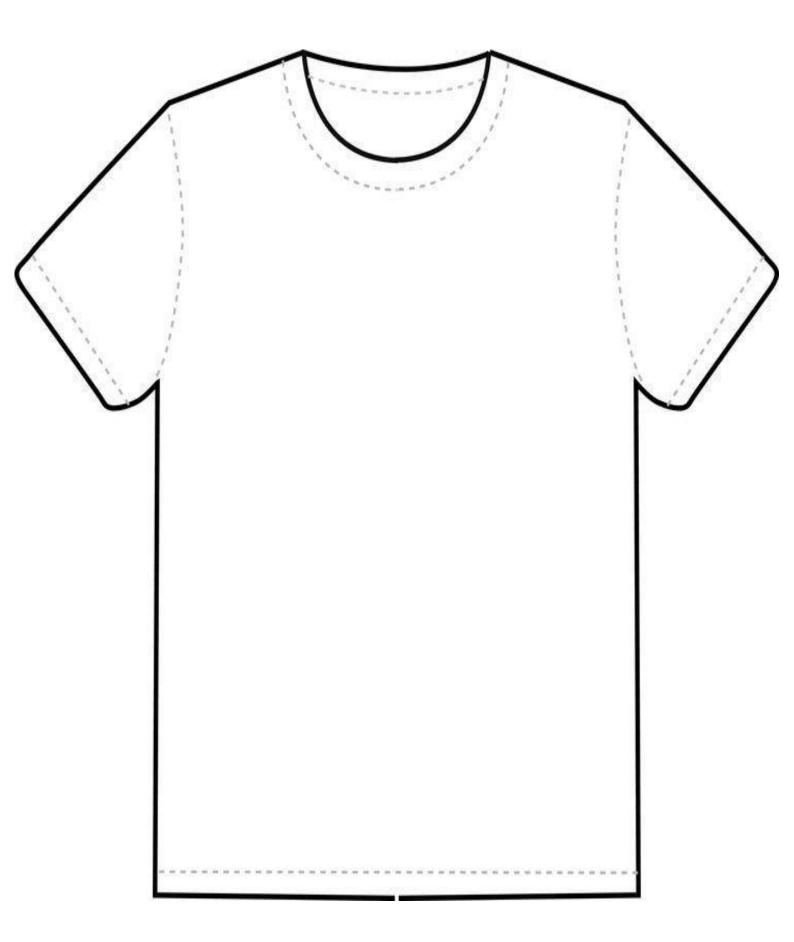




Use the sheets at the back of this pack to practice your cutting skills. Be careful with the scissors and do use them with an adult.

Try to move the sheet with your free hand and keep your scissor hand still. Move slowly and carefully.

W/C 22nd February 2021 Superhero shirt template



4 4			Ladder Letter family

Cutting Skills Worksheet





Cutting Skills Worksheet

