

My Child is Starting School

Information for Early Years Foundation Stage Parents

Excellent

teaching gives children the life chance they deserve.

Enjoyment

is the birthright of every child.

But the most powerful mix is the one that brings the two together.

Contents

About Russell Street School	5
Vision and Aims	6
School Information	7
Your Child's Day	8
Attendance	9
Uniform	10
Wrap Around Care	11
Welfare	12
Pastoral Care & Behaviour	13
Parental Involvement	14
Home School Agreement	15
Starting School	16
Helping Your Child	18
Reading	20
Phonics	22
Handwriting	28
Writing	30
Maths	33
Relationships & PSHE Education	35
iSafe / Protective Behaviours	38
FYES APPs	39

EYFS Websites	40
Early Years Foundation Stage Curriculum	42
Early Years Foundation Stage Assessment	43
A Typical Early Years Foundation Stage Journey	44
Early Years Foundation Stage Progress	45
The Early Years Foundation Stage Outcomes	46
Early Learning Goals – expected and exceeding outcome	es 64

About Russell Street School

Russell Street School was originally known as the British School and has been in existence since 1844. It moved into the present buildings in 1907. In 1970 Russell Infants was formed and is now called Russell Street School.

Russell Street School is a Local Authority school that caters for boys and girls. We cover the Early Years Foundation Stage (3-5 years old), which includes a nursery and reception class, and Key Stage 1 (5-7 year olds). We have three class entry. There are 39 funded part-time nursery places in each session; we also offer 30 funded hours and additional paid hours. We run a breakfast and after school club.

A warm and welcoming atmosphere is a key feature of our school. We are committed to providing a high level of care for our children, ensuring that they remain safe and happy and that their personal, social and emotional needs are met.

Our school is at the **heart of our community** both locally and at a more international level. Our parents are highly involved in school life through our Parents' Association and as regular visitors and helpers in school. We use our town and locality as a resource in our learning and participate actively in community events like Stony in Bloom. We also have strong links with other community groups in Stony Stratford.

Academic progress is ensured through thorough assessments and a curriculum that matches the needs of individuals. We carefully map out the provision for children throughout the ability range and are able to offer 1:1 teaching for selected children through 'Every Child a Reader' and 'Every Child Counts' programmes. A **'growth mindset'** is nurtured in our children helping them to develop self-belief and a positive attitude to challenge.

A commitment to **outdoor education**, **including Forest School**, supports our drive to provide for the needs of all children. Through outdoor activities our children learn independence, self-motivation, communication and social skills. They learn about mathematics, science, humanities and technology in real, fun and exciting contexts.

Vision and Values of Russell Street School



Our Values
Cooperation
Thoughtfulness
Perseverance
Respect
Friendship
Courage

Expectations
We expect everyone to:
Be Kind
Be helpful
Be safe
Be your best

School Information

Russell Street School Russell Street Stony Stratford, Milton Keynes, MK11 1BT

Tel: 01908 563148

Website: https://www.russell-street-school.co.uk/website

Head: Mrs D Robinson.

Deputy Head: Mrs J Van Rooyen.

Early Years Foundation Stage Lead: Mrs E Ingrouille.

Early Years Foundation Stage Teachers:

Mrs E Ingrouille Mrs S Green Mrs S Tucker

Safeguarding and Child Protection: Mrs D Robinson & Mrs J Van Rooyen.

Office Contact: office@russell-street-school.co.uk

If we need to contact you <u>in an emergency</u> we will always phone you first. Please ensure the office is always immediately informed of any change of contact details.

Your Child's Day

8:40am Arrive and enter the school building.

11:30am - 1:00pm Lunch.

2.50pm End of the School Day.

Children should be collected at 2.50pm.

All children will have access to water at all times. Please provide your child with a named water bottle. We will send these water bottles home daily to be thoroughly cleaned. Please return them to school daily.

Cool Milk Scheme

Milk is provided free of charge to all children under the age of five. Once your child becomes five, you are still able to order and pay for milk for your child. To receive your child's free or paid for milk you must register with Cool Milk online.

https://www.coolmilk.com

Snack

Children are provided daily with a free piece of fresh fruit.

Lunch

Your child is entitled to a universal infant free school meal provided by the government for all Foundation Stage and Key Stage One children. Our hot lunches are provided daily by Essence Catering.

Order forms must be completed a week in advance and the closing date for collection of completed forms for the following week is Wednesday. Please place completed forms in the pink box in the main corridor of the Year 1 and 2 building. The box for completed forms for Reception children is in the Early Years building to the left of the door as you leave the building. Alternatively, you can download the forms from the Essence Catering website and place your orders online.

Please see the Essence Catering Website for further details: www.essence-catering.co.uk

You may send your child to school with a packed lunch if you prefer. Packed lunches must contain only healthy choice food and should be sent to school in a clearly named lunch box.

Attendance - Every Lesson Counts

Every child has the right to receive full time education 190 days a year (380 sessions)

- Children can only make the most of the educational opportunities if they attend school regularly and on time.
- Lessons lost will never be found.
- 95% attendance or below is a cause for concern.

Please inform the office about the absence of your child by 9.00 am. All unexplained absences will be followed up by the office. If your child has a medical appointment during the school day, please make sure you inform the school office.

Holiday Absence during Term Time

Government legislation that came into effect on 1st September 2013 means that parents are no longer entitled to take their child on holiday during term time.

Parents can be fined by the local authority for taking their child on holiday during term time. The initial Fixed Penalty Notice of £60 is issued to each parent for each child (two parents, two children = £240).

Uniform

- Red or navy sweatshirts / cardigans.
- White, red or blue polo shirts.
- Grey, navy or black 'bottoms', e.g. trousers, shorts, pinafores, skirts.
- In the summer an optional extra of red or navy gingham dresses.
- Sensible footwear (flat and closed toed).
- A change of clothes for P.E.: plimsolls, black shorts and a white 'T' shirt.
- No jewellery, other than plain stud earrings which should be taped on P.E. days.



School sweatshirts and polo shirts are available from Maisie's in Wolverton:

https://www.maisies-superstore.co.uk

Please name every item of your child's uniform and P.E.kit.

Lost Uniform

All unnamed uniform will be held in lost property boxes until the end of the half term and then will be given to a charity collection.

EYFS children will need to leave a pair of Wellington Boots in school please.

Wrap Around Care

We have a dedicated building in which to provide a safe and relaxed social environment for the start and the end of the school day for those families who require wrap around provision.

Breakfast Club runs daily from 8am and is currently available to all children attending Russell Street School. The cost of the session is £3.50 for Reception - Year 2 and £4.65 for Nursery. The children have a variety of breakfast items to choose from and a range of activities to engage in. At the end of the session, children are taken to their classrooms by the breakfast club staff ready for the start of the school day.

After School Club currently runs daily after school to 5pm (this earlier time is due to smaller grouped bubbles in-line with COVID-19 guidance) at a cost of £7. The club normally runs until 6pm. This club is available to all children attending Russell Street School from Nursery, Reception, Year 1 and Year 2. At the end of the school day the children attending after school club are escorted from their classrooms to after school club by a member of staff. There is a mixture of structured and free play activities available, including sports with our coach. The children are offered a snack during the session. The club enables children to continue their learning and to relax with their friends, in a safe environment beyond the school day. Parents are required to collect their children by 5pm.

For both clubs we require bookings and payment in advance. Payment can be made using Parentmail, Childcare Vouchers or Tax-Free Childcare. Registration and Booking enquiries can be made by emailing wraparoundcare@russell-street-school.co.uk or by contacting the office.



Children's Clubs

As well as wrap around care we also offer a range of after school clubs for Key Stage 1 children over the year these include: dodge ball, football and art. They run from 3pm until 4pm.

Welfare

Russell Street School is committed to Safeguarding and promoting the welfare of children and expects all staff and volunteers to share this commitment. The Health & Safety of all children is paramount.

Parents and carers expect the school to provide a safe, secure and caring environment in which their children can flourish. To meet this expectation, the school implements a wide range of measures and policies, including the school's Safeguarding & Child Protection policy and Health & Safety policy.

Child protection

Our first priority is your child's welfare. The law requires schools to report any obvious or suspected cases of child abuse. We will do this in every case.

Administering Medicines

Only medicines prescribed by a doctor can be administered in school. If your child requires prescribed medication during the day, it should be handed to your child's class teacher at the start of the day. A medical consent form must be completed and signed stating the precise does and time for the medication to be given.

Bumped Heads

If your child has a bump to the head during the course of the school day, your child will bring home a bumped head note. If the bump is significant, a member of staff will call you to let you know.

Keeping Your Child Safe

The following websites can support you in keeping your child safe.

NSPCC

http://www.nspcc.org.uk/preventing-abuse/keeping-children-safe/underwear-rule/

E-Safety

https://www.thinkuknow.co.uk/

Pastoral Care and Behaviour

We provide a caring environment in which people and property are respected. We are committed to 'Restorative Practices'; helping the children to understand the impact that their choices have on the community around them. We use daily circle times to build strong relationships and communities. The focus of the school's behaviour policy is on the positive reinforcement of expected behaviours. Courtesy, consideration and self-discipline are expected and encouraged at all times. We give children clear, consistent guidelines and boundaries for behaviour in school and encourage parents to support us in this at home.

Bullying is not tolerated. All allegations of bullying are taken seriously and dealt with as appropriate. Both the bully and the victim are counselled and given support.

If necessary, 'thinking time' or the withdrawal of certain privileges will be used as a sanction in line with the school's Behaviour Policy. Where a child's behaviour is a serious or persistent cause for concern, the parents are formally involved and invited to school to discuss how their child's challenges and needs can be supported. The school will liaise with outside agencies if expert support is required.

Rewards

There is a focus on intrinsic awards. Teaching staff give meaningful praise and 'catch the children being good'. A cross on the class 100 square is awarded to the whole class when class rules and values are observed. Crosses can also be awarded to the class when individuals make a notable contribution. Year groups set targets for the number of crosses to be achieved in order to earn a class reward. The class reward occurs around every half term and is shared by all the class.

Birthdays are celebrated in classrooms and children will receive a sticker from the office. Please inform the office if you do not celebrate birthdays. As a healthy school, we do not give out sweets etc on birthdays. If you would like your child to give something to their friends; stickers or a book for the class to share are welcome.



Every week two children from each class will be chosen to take part in a special assembly. Their positive qualities and work will be discussed and celebrated.

Parental Involvement

Parents are invited to sign a Home–School agreement. This includes information about the school and details of what the school and the home will provide for the children, and how we can work together to care for your child and raise his or her achievement.

A close partnership between school and parents is vital to a child's educational progress. There are regular Parents' Consultation evenings arranged so that parents can discuss their child's progress with the teaching staff. A written report is given to parents at the end of each school year. This provides details of a child's overall achievements and those in relation to the National Curriculum. Parents are welcome to contact the class teacher or Headteacher if any concerns arise during the school year.

Parents' Association

The Parents' Association is a charity, run by parents, which exists to raise money for the school and to bring the parents of the school and community together. The PA regularly pays for extra books for the library, the water coolers and extra toys for classrooms. It also raises money for additional extras like the climbing frame in the playground, the library refurbishment and play equipment.

The PA is made up of parents and relies on parents volunteering to man stalls at the School Fete or to help out at after-school events. Parents can get involved by helping to plan events, matched funding if their employer operates such a scheme, donating prizes to school events, buying the fundraising products made by children such as teatowels or Christmas cards, giving their time to help out at events.

Volunteering is fun and rewarding. Events benefit your child in providing an occasion for them to remember as well as money to buy equipment that will enhance their school experience.

Home School Agreement

These are our core aims:

- To promote high levels of individual self-confidence and well-being.
- To inspire and motivate children to become successful and lifelong learners.
- To enable each individual child to achieve their full potential.
- To provide outstanding learning environments.
- To instil a sense of community school, local, global.

All our staff will strive to achieve these aims

When I am at school I will:

- try my best in all my lessons
- join in with lessons and have a go even when it is a bit hard
- ask for help when my work is a bit hard
- be a good friend
- try to do things for myself
- do as I am told by the grown-ups of the school
- look after my things and things that belong to other people and to school
- talk to someone if I am sad or worried about something
- talk to people at home about what I am doing at school

As a parent I will:


- ensure my child attends school every day and give school an explanation when my child does not attend
- make sure my child arrives on time each day, and I will collect my child promptly from school
- send my child to school appropriately dressed and equipped for the day
- encourage my child to be independent and to do their best at school
- actively support my child's learning
- attend parents' evenings
- work with the school to make sure my child behaves well
- talk to staff if I have any concerns or if there are any issues that may affect my child's happiness at school
- ensure the safety of all children by parking safely away from the school no parking zones

Starting School


Starting school is an exciting time for you and your child. We will do everything possible to ensure your child is happy, feels secure and develops a thirst for lifelong learning.

You can support your child's transition into school by talking positively about how exciting it will be to meet other children and to learn new things at school.

Some books which discuss starting school that you could read to your child are:









Before Starting School

If your child is in a holiday routine – possibly staying up later and rising later - then one week before term begins change their schedule. Gradually bring their bedtime back to a time suitable for school nights and introduce more regular eating habits with meals at set times.

Involve your child in getting ready for their first day. For example, the evening before term starts, work together to lay out their uniform.

Set your alarm early for the first day - even the most organised parents and children need extra time to get ready and take those well treasured photographs.

The First Morning

Most children are excited and playful, but if your child is a little anxious, keep as calm and as matter of fact as possible. Children who are distressed at separation usually settle very quickly. Take your cue from the teacher about when to leave and if you need reassurance that your child has settled then please phone school when you get home.

The End of the Day

Do make sure you are a little early to collect your child at the end of their first few days - even a few minutes late can seem an eternity to a waiting child. Your child will probably be tired and hungry so a healthy snack and some quiet time will be just what they need after school.

You will find your child will be very tired! If you would like your child to be part time to begin with, please let us know.

Helping Your Child

You can help your child enormously through normal daily activities.

Hold conversations with them about their daily tasks. Ask them why they have chosen to play with a particular toy, explain to them why they cannot behave in a particular way, retell a book you have read together.

Let your child help plan their daily schedule, ensuring they understand that a day is broken down into various tasks and time slots.

Count the stairs each time you walk up them, and then try counting backwards as you walk back down. (Counting up to 20 would be fantastic!) As your child advances ask them 'what is one more than 2? Is 5 bigger than 1? Show me 5 fingers, now add on 3 more'.

Let your child play with sand and water asking them to pour 'half ' of the water away, or ask them to fill the bucket 'half' full with sand.

Show them a pattern of objects or colours and see if they can continue the pattern. Red, blue, red, blue, ?, ?

Read to them every day and talk about what has been read.

Ensure your child is able to explain their feelings to you.

Ensure your child knows that reading and writing are important. Say to them as you are driving, 'I know I am going the correct way because I am reading the road signs and they are telling me where to go'. 'I am writing your birthday invitations so that your friends know you are having a party. These words say where the party is and what time it starts and finishes'.

Complete jigsaw puzzles together.

Plant seeds and watch them grow, asking 'why are the seeds growing?'

Ensure your child knows how to eat independently, using a knife and fork.

Talk to your child about different places around the world and family members that may live in different countries.

Sing a variety of songs, if you need inspiration, you can find lots of songs and rhymes online.

Help them to recognise their name in written form (not in capital letters).

Find a place for your child to paint, mixing colours and using a variety of brushes and tools to create marks.

Take your child to the local park and help them to learn how to manoeuvre around the equipment there; climbing, swinging, balancing. This will develop their gross motor skills, as will riding a bike or throwing and catching a ball.

Ensure your child can organise their play independently for short periods.

Give your child instructions to follow, firstly giving them one instruction, then two instructions, for example: go and get your coat, go and get your coat and then find your shoes.

Talk about what happened yesterday/last year (the past), what happened today (present) and what are we doing tomorrow (future).

Ensure your child knows how to be healthy by being active and eating healthy food.

Ensure your child develops the correct pencil grip when colouring, in preparation for writing.

Support your child in dressing and undressing so that they can do this independently when entering school. Only purchase uniform you know your child can manage to put on independently.

Help your child to use the toilet independently.

If you wish to teach your child sounds, please teach them pure sounds. Information can be found using the following link:

http://www.ruthmiskin.com/en/resources/

Reading

When your child begins reading, they may bring home one book each week. Your child should reread this book until they become familiar with the text. They will then be able to repeat passages of the text in their writing.

The National Curriculum states: children should read aloud accurately books that are consistent with their developing phonic knowledge and that do not require them to use other strategies to work out words. They should re-read these books to build up their fluency and confidence in word reading.

The amount of books brought home may increase as your child's reading level increases. Your child's teacher may ask you to learn to write sections from your child's reading book and learn to spell particular words, as well as hear them read. Please use your child's home reading record to indicate home reading. It is important to remember that this is a home reading record. Whilst we may occasionally write in this record, school staff are required to complete school assessment records when they hear your child read.

The following chart is a guide to the book bands of all reading schemes.

Ages 4-7

Age Group	Ages 4	-5			Ages 5	-6		Ages 6	-7			
Book Band	Lilac	Pink	Red	Yellow	Blue	Green	Orange	Turquoise	Purple	Gold	White	Lime
Oxford Level	1	1+	2	3	4	5	6	7	8	9	10	11



Oxford Owl

http://www.oxfordowl.co.uk/

Oxford Owl is a wonderful home reading resource. Create a free account and access 250 free Oxford Reading Tree books on-line.

Questions to ask your child while reading

Child Aged 30-50 months

- Can you think of anything else that begins with that sound?
- Can you notice any words that rhyme?
- What words come next? Can you join in?
- Are we at the beginning or the end of the story?
- What do you think might happen next? How might the story end?
- What does the front cover tell us?
- Where do you think the story is set?
- What just happened in the story?
- Are there any words that you recognise?

Child Aged 40-60 months

- Can you think of any other words that rhyme with this one?
- What sound does this word begin with?
- What does this word say? Can you blend the sounds together to read it?
- What sound does this letter make?
- What is the name of this letter?
- Can you find (a word) in the text?
- Can you read the next sentence? (Make sure this is short and made up of words that can easily be sounded out e.g. 'hat' 'dog').
- Is this a fiction or non-fiction book? How do you know?


End of year R


- Can you read the next sentence?
- What happened?
- Can you blend the sounds in that word? What does the word say?
- Do you recognise this word? What does it say?
- What happened in the story?
- What is your favourite part of the story? Why?
- Is this story like any other books that you have read?
- Can you retell this part of the story to your friend?
- Find a page in this book that you didn't like.
- What was your favourite part?
- What is the **title** of the book?
- What is an author/illustrator?

Phonics

At Russell Street School we teach phonics in the order listed on the following pages. Some children may learn whole words more easily and therefore we will adapt our approach to match your child.

To support your child learning phonics at home, Read Write Inc home resources can be purchased for home use from Amazon or similar websites.





The following websites also provide a wealth of materials.

http://www.twinkl.co.uk/resource/t-l-3916-parents-phonics-pack

http://www.letters-and-sounds.com/

http://www.ruthmiskin.com/en/read-write-inc-programmes/phonics/

Term	Meaning
CVC	A consonant-vowel-consonant word, such as cat , pin or top . You may also come across the abbreviation CCVC for consonant-consonant-vowel-consonant words such as clap and from . Also CVCC for words such as mask and belt .
Phoneme	Phonemes are the smallest unit of speech-sounds which make up a word. If you change a phoneme in a word, you would change its meaning. For example, there are three phonemes in the word sit /s/-/i/-/t/. If you change the phoneme /s/ for /f/, you have a new word, fit . If you change the phoneme /t/ in fit for a /sh/, you have a new word, fish - /f/-/i/-/sh/.
Grapheme	Graphemes are the written representation of sounds.

Children are taught to recognise sounds and to put them together ('sound blend' them) into words for reading. They are taught one way of representing the 44 main sounds of English first, and then go on to learn the alternative spellings later on.

When teaching your child letter sounds, it is important to remember to keep them very 'pure' and distinct, to help with sound-blending later on. If you are unsure how to pronounce pure sounds visit http://www.ruthmiskin.com/en/resources/sound-pronunciation-guide/ to hear the sounds. To enable your child to gain confidence in reading, they should only be asked to read words containing letter sounds they know securely.

Sounds Set 1

(RWI Home Phonics Flashcards Set 1 - Green Box)

Sounds Set 2

(RWI More Home Phonics Flashcards Set 2 - Yellow Box)

Sounds Set 3

(RWI More Home Phonics Flashcards Set 2 - Yellow Box)

The following record sheet can enable you to keep track of your child's progress in the phonics programme.

Mark with a tick when they can accurately say the correct letter sound when you show them the letter(s).

Sounds Set 1

m	а	s	d
t	i	n	р
g	0	С	k
U	b	f	е
L	h	sh	r
J	V	У	w
Th	Z	ch	qu
Х	ng	nk	

Sounds Set 2

ay	say	ee	Meet
igh	night	ow	Snow
00	moon	00	Look
ar	park	or	Worn
air	pair	ir	first
ου	count	oy	toys

Speed Sound 1 / 2	Speed Sound 3	Example word
(Already introduced)	(Alternative spelling)	
ee	Ea	seat
oy	Oi	j <mark>oi</mark> n
ay	a-e	n <mark>ame</mark>
igh	i-e	t <mark>ime</mark>
ow	o-e	h <mark>ome</mark>
00	u-e	tune
or	aw	saw
air	are	share
ir	er	after
ir	ur	turn
OU	ow	town
ay / a-e	ai	snail
ow / o-e	oa	boat
oo / u-e	ew	chew
	ire	hire
	ear	hear
	ure	sure
	tion	tradition
	cious	delicious
	tious	scrumptious

First 45 key words to learn to read and spell

In frequency order reading down the columns

	Reception 45 Key Words					
I	See	То	For	Get		
а	Can	No	All	Said		
it	Cat	Go	Are	Look		
is	Dog	Of	You	Big		
like	The	In	They	Come		
mum	She	Am	This	Away		
dad	Не	At	Went	Day		
my	We	On	Was	Going		
and	Me	Up	yes	play		
	See	То	For	Get		

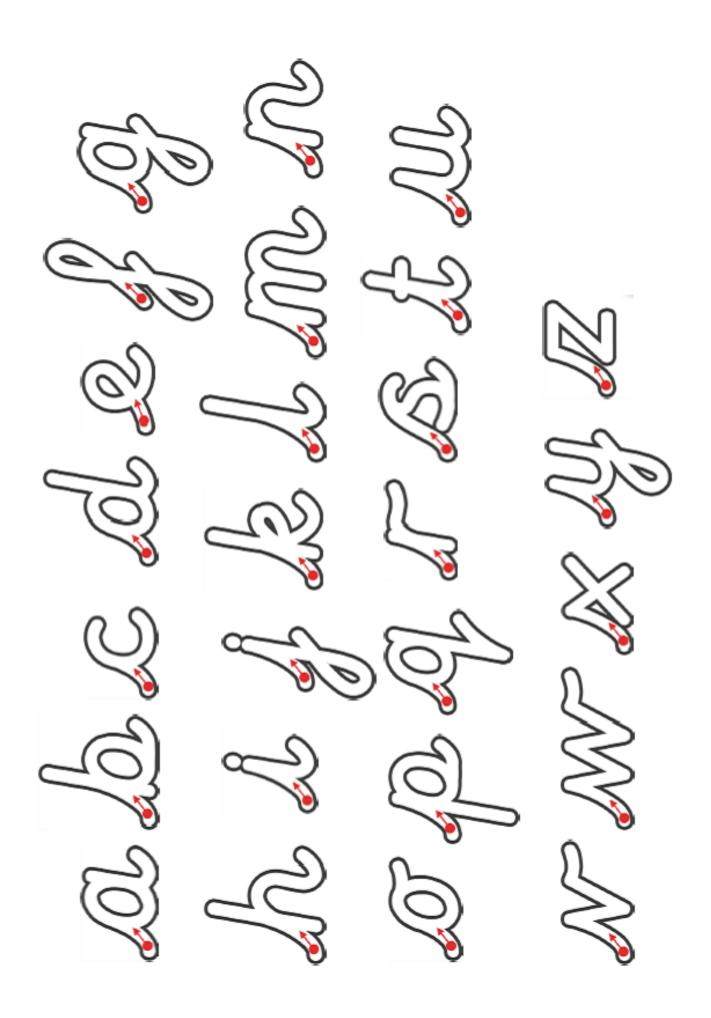
First 100 words to learn to read and spell KS1

the	that	not	look	put
and	with	then	don't	could
а	all	were	come	house
to	we	go	will	old
said	can	little	into	too
in	are	as	back	by
he	Up	no	from	day
I	had	mum	children	made
of	my	one	him	time
it	her	them	Mr	l'm
was	what	do	get	if
you	there	me	just	help
they	out	down	now	Mrs
on	this	dad	came	called
she	have	big	oh	here
is	went	when	about	off
for	be	it's	got	asked
at	like	see	their	saw
his	some	looked	people	make
but	SO	very	your	an

Handwriting

By the end of year 2 children are now expected to know horizontal and diagonal strokes needed to join letters. Instead of teaching the children to write letters without these strokes in year R, then teach them a completely different method in year 1 (which can be very confusing for your child) at Russell Street School we teach the continuous cursive font from year R through to year 2.

Our font is as follows:



Writing

Writing develops alongside reading and handwriting.

Children:

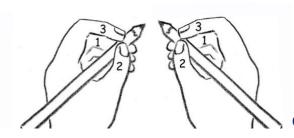
- learn to write the letters/letter groups which represent the 44 sounds
- learn to write words by saying the sounds and graphemes
- learn to build sentences orally using adventurous vocabulary
- start with simple sentences and develop towards more complex ones by the end of the programme
- compose a range of texts using discussion prompts

Early writing and mark-making.

- 1. Making marks on paper.
- 2. Telling an adult that the marks mean something.
- 3. Beginning to write the letters in their own name.

Fine Motor Skills - Pre-Writing Activities

Before even making marks on paper, children need to develop their strength in their fingers and their fine motor control.



Correct pencil grip

On the next page are exercises that strengthen the muscles in hands, wrists, arms and shoulders.

Pennies in a Jar

Picking up small objects and putting them into small holes actually requires a lot of co-ordination.



Threading beads



Pegs in a Peg Board



Sewing



Using Tweezers

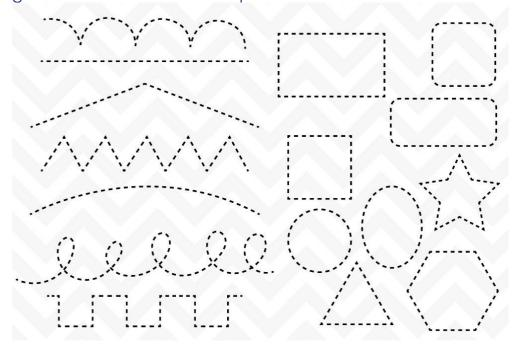


Play Dough



Tracing Lines

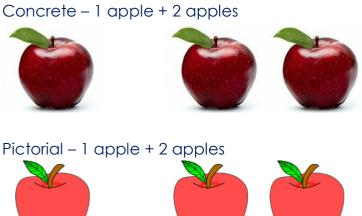
Pages where the children can follow lines not only improves fine motor skills but also gives children the chance to practise concentration.




A wealth of writing activities to inspire and engage your child can be found at http://www.twinkl.co.uk (EYFS writing)

Maths

Your child will be taught maths in the EYFS at Russell Street School through a combination of Singapore & Montessori approaches. Both of these world class methods of teaching focus on a concrete-pictorial-abstract approach. Put very simply, we ensure your child understands what '6' actually is before expecting them to work with the numeral 6 without pictorial or practical support.





Abstract (no visual representation)

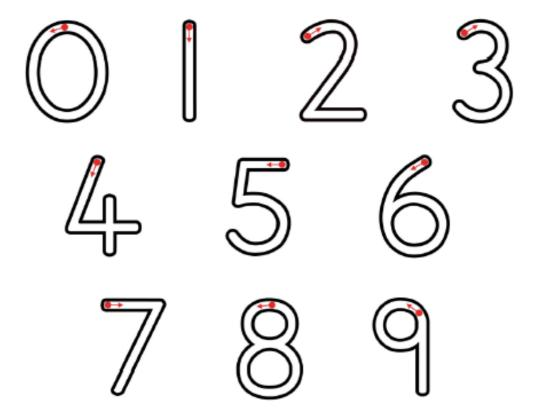
1 apple + 2 apples or 1 + 2 =

You can support your child at home by using a range of normal household items to count. At school we will use a wide range of resources including using:

Dienes and Cuisenaire







Maths activities to help your child should be as practical as possible. Some super ideas can be found at:

http://www.early-years.org/parents/docs/maths-through-play.pdf

More EYFS maths activities can be found at:

http://nrich.maths.org/early-years and

http://www.topmarks.co.uk/maths-games/5-7-years/counting

Relationships and PSHE Education



PSHE Education (Personal, Social, Health and Economic Education) is a planned programme of learning through which children and young people acquire the knowledge, understanding and skills they need to successfully manage their lives – now and in the future. As part of a whole-school approach, PSHE Education develops the qualities and attributes pupils need to thrive as individuals, family members and members of society. What do schools have to teach in PSHE Education? According to the National Curriculum, every school needs to have a broad and balanced curriculum that:

- promotes the spiritual, moral, social, cultural, mental and physical development of pupils at the school;
- prepares pupils at the school for the opportunities, responsibilities and experiences of later life;
- promotes British values.

What is Jigsaw, the mindful approach to PSHE, and how does it work?

Jigsaw is a whole-school approach and embodies a positive philosophy and creative teaching and learning activities to nurture children's development as compassionate and well-rounded human beings as well as building their capacity to learn. Jigsaw is a comprehensive and completely original PSHE Education programme (lesson plans and teaching resources) for the whole primary school from ages 3-11. Written by teachers and grounded in sound psychology, it also includes all the statutory requirements for Relationships and Health Education.

Jigsaw has two main aims for all children:

- To build their capacity for learning
- To equip them for life Jigsaw brings together PSHE Education, compulsory Relationships and Health Education, emotional literacy, mindfulness, social skills and spiritual development.

It is designed as a whole school approach, with all year groups working on the same theme (Puzzle) at the same time at their own level. There are six Puzzles (half-term units of work) and each year group is taught one lesson per week. All lessons are delivered in an age and stage-appropriate way so that they meet children's needs.

Each Puzzle starts with an introductory assembly, generating a whole school focus for adults and children alike. There is also a Weekly Celebration that highlights a theme from that week's lesson across the school encouraging children to live that learning in their behaviour and attitudes.

What will Jigsaw teach my child?

The overview below summarises the content in each of Jigsaw's units of work (Puzzles):

Being Me In My World covers a wide range of topics, including a sense of belonging, welcoming others and being part of a school community, a wider community, and a global community; it also looks at children's rights and responsibilities, working and socialising with others, and pupil voice.

Celebrating Difference focuses on similarities and differences and teaches about diversity, such as disability, racism, power, friendships, and conflict; children learn to accept everyone's right to 'difference', and most year groups explore the concept of 'normality'. Anti-bullying is an important aspect of this Puzzle. Dreams and Goals aims to help children think about their hopes and dreams, their goals for success, what their personal strengths are, and how to overcome challenges, using team-work skills and tasks. There is also a focus on enterprise and fundraising. Children learn about experiencing and managing feelings of pride, ambition, disappointment, success; and they get to share their aspirations, the dreams and goals of others in different cultures/countries, and their dreams for their community and the world.

Healthy Me covers two main areas of health: Emotional/mental health (relaxation, being safe, friendships, mental health skills, body image, relationships with food, managing stress) and Physical health (eating a balanced diet, physical activity, rest and relaxation, keeping clean, drugs and alcohol, being safe, first aid). Most of the statutory content for Health Education (DfE) is contained within this Puzzle.

Relationships starts with building a respectful relationship with self and covers topics including families, friendships, pets and animals, and love and loss. A vital part of this Puzzle is about safeguarding and keeping children safe; this links to online safety and social networking. Children learn how to deal with conflict, build assertiveness skills, and identify their own strengths and strategies for building self-esteem and resilience. They explore roles and responsibilities in families and friendship groups, and consider stereotypes.

Changing Me deals with change of many types, in KS1 growing from young to old,

What else is included?

There are numerous additional aspects of the Jigsaw Programme to enhance the learning experience, including the Jigsaw Friends (jigsaw-shaped soft toys used as

teaching aids), Jigsaw Chimes and Jigsaw Jerrie Cats (used to help and encourage calming and mindfulness practice). Every Jigsaw lesson includes mindfulness practice.

Mindfulness is being able to observe your own thoughts and feelings as they happen, in the present moment, applying no judgement. Jigsaw teaches children to understand their thoughts and feelings through the Calm Me time exercises (using the Jigsaw Chime) and Pause Points (using Jigsaw Jerrie Cat). This helps to develop their awareness, and their capacity to be mindful human beings. Learning is thus enhanced as emotions and behaviour are self-regulated.





iSafe – Protective Behaviours

Children returning to school after COVID 19 will work through the **JIGSAW recovery** Package.

Lessons focus on:

- Welcome back to school including a temporary Jigsaw Charter to support respect for personal space (social distancing), hygiene, etc.
- Belonging and feeling safe at school
- Reconnecting with friends at school
- The Coronavirus explained and keeping safe and well
- Managing worries, fears and anxieties
- Being positive and looking forward to learning
- Gratitude and appreciation
- Loss and bereavement

Our comprehensive iSAFE Programme teaches the children that they have a right to feel safe all of the time & that nothing is awful or so small that they can't talk to someone about it. The iSAFE Programme sessions are as follows:

Session 1 The right to feel safe Session 2 Early Warning Signs Session 3 Recognising Feeling Unsafe Session 4 Recognising Good Friends Session 5 Being Safe Around the Home Session 6 We are all Unique and Special Session 7 Session 8 Religions and Celebrations Session 9 Differently Abled

Session 10 eSafety

Session 11 Keeping Our Bodies Safe

Session 12 Dealing with Bullies/Good Mental Health

Useful APPS for EYFS Children

Hairy Letters

Hairy Phonics 1, 2, 3

Twinkl Phonics – all phases

Forest Phonics

Nosy Crow Books

My Story

RM Easimaths

Maths Age 4-6

Popmath

Little Digits

Bugs and Numbers

Bee-Bot

Daisy the Dinosaur

Useful Websites for EYFS Parents

Book Trust <u>www.booktrust.org.uk/resources</u>

Book Trust gets children and families reading with resources to support reading of all ages to develop the skills that will improve opportunities in life.

On the same website http://www.bookstart.org.uk/

Join the Book Bear Club http://www.bookstart.org.uk/bookstart-bear-club/

Children's Food Trust http://childrensfoodtrust.org.uk/wp/childrens-food-trust/early-years/ A range of advice and information ensure a balanced diet in early years.

Communication Trust <u>www.thecommunicationtrust.org.uk</u>

EYFS http://www.thecommunicationtrust.org.uk/early-years/

Small Talk - For parents of children aged 0-5 to show where children are likely to be with their communication at a certain age.

Top Tips Leaflet - 10 top tips to help parents or professionals develop children and young people's communication skills.

Through the eyes of a child - Four films full of useful advice on how parents can encourage their child to talk and interact with them.

Misunderstood - Information for those who want to find out more about supporting children and young people with speech, language and communication needs.

Listen up - Resources to encourage listening, understanding, interaction and play.

Summer Talk - Games and activities that support families to encourage children's communication skills when they are out and about this summer.

Raa Raa the Noisy Lion – An EYFS pack that has been created to support the new Cbeebies programme, Raa Raa the Noisy Lion.

Other Ways of Speaking - Looks at the different ways we communicate, especially those used by children whose speech is difficult to understand or have no speech.

Families in the Foundation Years www.foundationyears.org.uk/parents

Outline of information available to parents to help in making choices and plans. Links are also provided to other websites to offer you more information if you need it. This site is designed to help you work your way through the information and support on offer to help your child get off to a great start in life.

Family Information Centre <u>finder.familyandchildcaretrust.org</u>

Information on services available to parents - Your local Family Information Service (FIS) provides a range of information for parents from details of local childcare and early years provision to family activities in your area.

katecairns.com www.fivetothrive.org.uk/resources

Five to thrive - Printed guides, posters, pop-up banners and a range of age-specific supplements are all available to support the implementation of five to thrive.

Literacy Trust http://www.literacytrust.org.uk/early_years

Early Words Together is a targeted, literacy peer education programme for families with children aged two to five that empowers parents to support their child's early learning.

National Numeracy <u>www.nationalnumeracy.org.uk</u>

http://www.nationalnumeracy.org.uk/what-do-we-offer-eys-primary

How does what parents say about maths affect their children? Falkirk Council Education Services have created a video with some great suggestions for everyday maths activities.

Help Your Child With Numeracy - Age Range 3-7. Clear descriptions of the ways in which maths is taught in schools today, as well as examples of the kinds of calculations children will learn at different ages.

Parents in Touch <u>www.parentsintouch.co.uk</u>

How to help your under 5 year old. Resources to help with maths, phonics, handwriting and English.

Play England <u>www.playengland.org.uk/resources.aspx</u> Resources to ensure that parents have access to a wide-range of research, good practice and guidance to support them to increase children's freedom to play.

Start4Life www.nhs.uk/start4life

Support throughout pregnancy and as your child grows. All the help and advice you need during pregnancy, birth and parenthood for mums, dads, family and friends.

Family Days Out

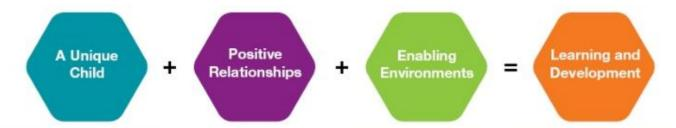
http://www.dayoutwiththekids.co.uk/search.php?county=northamptonshire http://www.visitnorthamptonshire.co.uk/outandabout/

Early Years Foundation Stage Documentation

https://www.gov.uk/early-years-foundation-stage

http://www.foundationyears.org.uk/

The Early Years Foundation Stage (EYFS) Curriculum



Every child is a unique child who is constantly learning and can be resilient, capable, confident and self-assured.

Practitioners

- understand and observe each child's development and learning, assess progress, plan for next steps
- support bables and children to develop a positive sense of their own identity and culture
- identify any need for additional support
- keep children safe
- value and respect all children and families equally

Children learn to be strong and independent through positive relationships.

Positive relationships are

- warm and loving, and foster a sense of belonging
- sensitive and responsive to the child's needs, feelings and interests
- supportive of the child's own efforts and independence
- consistent in setting clear boundaries
- stimulating
- built on key person relationships in early years settings

Children learn and develop well in enabling environments, in which their experiences respond to their individual needs and there is a strong partnership between practitioners and parents and carers.

Enabling Environments

- · value all people
- value learning

They offer

- stimulating resources, relevant to all the children's cultures and communities
- rich learning opportunities through play and playful teaching
- support for children to take risks and explore

Children develop and learn in different ways. The framework covers the education and care of all children in early years provision, including children with special educational needs and disabilities.

Practitioners teach children by ensuring challenging, playful opportunities across the prime and specific areas of learning and development.

They foster the characteristics of effective early learning

- Playing and exploring
- Active learning
- Creating and thinking critically

The EYFS curriculum is broken down into seven specific areas of learning:

- 1. Communication and language
- 2. Physical development
- 3. Personal, social and emotional development (PSE)
- 4. Literacy
- 5. Mathematics
- 6. Understanding the world
- 7. Expressive arts and design

Within each of these areas, there are specific Early Learning Goals – for example, in the case of Communication and language, these are Listening and attention, Understanding, and Speaking.

EYFS Assessment

The EYFS is broken down into age bands – birth to 11 months, 8-20 months, 16-26 months, 22-36 months, 30-50 months and 40-60 months. For each age band, and each area of learning, there is a series of statements relating to a child's development: for example, 'notices simple shapes and patterns in pictures'. EYFS staff highlight these developmental statements as they see your child demonstrating them. All statements can be found in the later pages of this booklet.

Assessment is ongoing throughout the EYFS, but the official EYFS Profile for each child is completed in the final term of year R. Your child will be assessed against the Early Learning Goals (all goals are listed on the final pages of this document).

- **Emerging**: your child is working below the expected level
- **Expected**: your child is working at the level expected for their age
- **Exceeding**: your child is working above the expected level

Your child will be awarded either emerging, expected or exceeding for each of the EYFS areas of learning. On leaving the Foundation Stage at the end of year R, a child is considered to have a 'good level of development' if they have achieved at least the expected level in the Early Learning Goals in all aspects of PSE, Physical development, Communication and language, Literacy and Mathematics. You can use the information within the Early Years Outcomes section of this guide to help you assess your child.

A Typical EYFS Journey

The age bands used to judge the attainment and progress of your child are:

- 1. Birth to 11 months
- 2. 8 to 20 months
- 3. 16 to 26 months
- 4. 22 to 36 months
- 5. 30-50 months (final nursery year)
- 6. 40-60 months (year R in school)
- 7. Early Learning Goals

If a child is demonstrating <u>a few / some</u> of the elements of an age-band (having shown competence in the previous age-band) this child is <u>entering</u> that age-band.

If a child is demonstrating <u>many</u> of the elements of an age-band, this child is <u>developing</u> within that age-band.

If a child is demonstrating <u>most</u> of the elements of an age-band, this child is <u>secure</u> in that age-band.

The typical expected journey for most children will be:

- Entry to Nursery 30-50 entering
- Exit Nursery (June-July) 30-50 securing / 40-60 entering (taking into account age and time in nursery)
- Entry to Reception (September) 40-60 entering
- Exit Reception Early Learning Goals at the 'expected' level

The Early Years Outcomes section of this document details all of the age-bands.

EYFS Progress

Progress can be quantified in steps. Progress from 'entering 30-50 months' to 'developing 30-50 months' is one 'step', and similarly, progress from 'developing 30-50 months' to 'securing 30-50 months' and from 'securing 30 50 50 months' to 'entering 40-60 months'.

Expected progress is one step per term and typical progress is three steps across three terms (one whole year). For children who have had only two terms in a nursery class (e.g. January to July) two steps would be considered typical progress. Across year R, it is expected that children make three steps of progress over three terms.

Individual progress must always be measured from the child's starting point. It is possible that a child with high attainment may not have made the expected amount of progress. For example:

- A child who starts at a higher level of development (e.g. secure at 40-60 months) and meets all the Early Learning Goals but exceeds none of them is unlikely to have made enough progress.
- A child starting at a lower level of development and meeting all the Early Learning Goals may be said to have made rapid progress.

It is expected that most children at the end of EYFS will attain a good level of development (GLD) which means they will have attained at least the expected level in all the early learning goals in Communication and language, Physical development, Personal, social and emotional development, Mathematics and Literacy. If a child has attained a GLD, they are 'school ready'. They will have developed the key skills needed to make a good start in the next stage of their education.

Early Years Outcomes

Your guide to help you understand your child's development through the early years.

Contents

- Communication and language Listening and attention Understanding Speaking
- Physical development Moving and handling Health and self-care
- Personal, social and emotional development Self-confidence and self-awareness Managing feelings and behaviour Making relationships
- 4. Literacy Reading Writing
- 5. MathematicsNumbersShape, space and measures
- Understanding the world
 People and communities
 The world
 Technology
- 7. Expressive arts and design
 Exploring and using media and materials
 Being imaginative

This following information is a guide to show whether a child is showing typical development for their age, may be at risk of delay or is ahead for their age.

Communication and Language Listening and attention

	Typical Behaviour
Age Birth to 11	Turns towards a familiar sound then locates range of sounds with
months	
1110111115	accuracy.Listens to, distinguishes and responds to intonations and sounds of
	voices.
	Reacts in interaction with others by smiling, looking and moving. Oviotops or glasts to the sound of speech.
	Quietens or alerts to the sound of speech. Locks intently at a paragraph talking, but stone responding if an alker turns.
	Looks intently at a person talking, but stops responding if speaker turns
	away.Listens to familiar sounds, words or finger plays.
	3 1 ,
	Fleeting attention – not under child's control, new stimuli takes whole attention
0 to 00	attention.
8 to 20	Moves whole bodies to sounds they enjoy, such as music or a regular
months	beat.
	Has a strong exploratory impulse. Concentrates intently on an object or activity of own chaosing for short.
	 Concentrates intently on an object or activity of own choosing for short periods
	periods.
	Pays attention to dominant stimulus – easily distracted by noises or other people's talking.
16 to 26	other people's talking.
months	Listens to and enjoys rhythmic patterns in rhymes and stories. Frievs rhymes and demonstrates listening by trying to join in with
ITIOTITIS	 Enjoys rhymes and demonstrates listening by trying to join in with actions or vocalisations.
22 to 36	Rigid attention – may appear not to hear. Listens with interest to the poince adults realize when they read stories.
	Listens with interest to the noises adults make when they read stories. Decognises and responds to many familiar sounds of a turning to a
months	Recognises and responds to many familiar sounds, e.g. turning to a knock on the deer leaking at or going to the deer.
	knock on the door, looking at or going to the door.
	Shows interest in play with sounds, songs and rhymes. Single channelled attention. Can shift to a different task if attention.
	Single channelled attention. Can shift to a different task if attention fully obtained, using shild's name to holp focus.
30 to 50	fully obtained – using child's name to help focus.
	 Listens to others one to one or in small groups, when conversation interests them
months	interests them.
	Listens to stories with increasing attention and recall. Lines in with reported refrains and apticipates key events and abrases.
	Joins in with repeated refrains and anticipates key events and phrases in themes and stories.
	in rhymes and stories.
	Focusing attention – still listen or do, but can shift own attention. Is able to follow directions (if not intently focused on own shoice of
	Is able to follow directions (if not intently focused on own choice of activity)
40 to 70	activity).
40 to 60	Maintains attention, concentrates and sits quietly during appropriate
months	activity.
Fords:	Two channelled attention – can listen and do for short span. Children listen attentively in a range of situations. They listen to stories.
Early	Children listen attentively in a range of situations. They listen to stories,
Learning	accurately anticipating key events and respond to what they hear with
Goal	relevant comments, questions or actions. They give their attention to what
	others say and respond appropriately, while engaged in another activity.

Understanding

Age	Typical Behaviour
Birth to 11 months	 Stops and looks when hears own name. Starts to understand contextual clues, e.g. familiar gestures, words and sounds.
8 to 20 months	 Develops the ability to follow others' body language, including pointing and gesture. Responds to the different things said when in a familiar context with a special person (e.g. 'Where is Mummy?', Where is your nose?') Understanding of single words in context is developing, e.g. 'cup', 'milk', 'daddy'.
16 to 26 months	 Selects familiar objects by names and will go and find objects when asked, or identify objects from a group. Understands simple sentences (e.g. 'Throw the ball'.)
22 to 36 months	 Identifies action words by pointing to the right picture, e.g. 'Who's jumping?' Understands more complex sentences, e.g. 'Put your toys away and then we'll read a book.' Understands 'who', 'what', 'where' in simple questions (e.g. 'Who's that? What's that? Where is?). Developing understanding of simple concepts (e.g. big/little).
30 to 50 months	 Understands use of objects (e.g. 'What do we use to cut things?) Shows understanding of prepositions such as 'under', 'on top', 'behind' by carrying out an action or selecting correct picture. Responds to simple instructions, e.g. to get or put away an object. Beginning to understand 'why' and 'how' questions.
40 to 60 months	 Responds to instructions involving a two-part sequence. Understands humour, e.g. nonsense rhymes, jokes. Able to follow a story without pictures or props. Listens and responds to ideas expressed by others in conversation or discussion.
Early Learning Goal	Children follow instructions involving several ideas or actions. They answer 'how' and 'why' questions about their experiences and in response to stories of events.

<u>Speaking</u>

Age	Typical Behaviour
Birth to 11 months	 Communicates needs and feelings in a variety of ways including crying, gurgling, babbling and squealing. Makes own sounds in response when talked to by familiar adults. Lifts arms in anticipation to being picked up. Practises and gradually develops speech sounds (babbling) to communicate with adults, says sounds like 'baba, nono, gogo'.
8 to 20 months	•

	bye.)
	 Uses pointing with eye gaze to make requests, and to share an interest.
	 Creates personal words as they begin to develop language.
16 to 26	 Copies familiar expressions, e.g. 'Oh dear', 'All gone'.
months	 Beginning to put two words together (e.g. 'want ball', 'more juice').
1110111113	 Uses different types of everyday words (nouns, verbs and adjectives,
	e.g. banana, go, sleep, hot).
	 Beginning to ask simple questions.
	 Beginning to talk about people and things that are not present.
22 to 36	 Uses language as a powerful means of widening contacts, sharing
months	feelings, experiences and thoughts.
	Holds conversation, jumping from topic to topic.
	Learns new words very rapidly and is able to use them in
	communicating.
	 Uses gestures, sometimes with limited talk, e.g. reaches towards toy
	saying 'I have it'.
	 Uses a variety of questions (e.g. what, where, who).
	Uses simple sentences (e.g. 'Mummy going work.')
	Beginning to use word endings (e.g. going, cats).
30 to 50	Beginning to use complex sentences to link thoughts (e.g. using and,
months	because).
	• Can tell a simple past in correct order (e.g. went down slide, hurt
	finger).
	 Uses talk to connect ideas, explain what is happening and anticipate
	what might happen next, recall and relive past experiences.
	 Questions why things happen and gives explanations. Asks e.g. who,
	what, when, how.
	 Uses a range of tenses (e.g. play, playing, will play, played).
	 Uses intonation, rhythm and phrasing to make the meaning clear to
	others.
	Uses vocabulary focused on objects and people that are of particular
	importance to them.
	Builds up vocabulary that reflects the breadth of their own
	experiences.
	Uses talk in pretending that objects stand for something else, e.g. 'This
10 1 10	box is my castle.'
40 to 60	Extends vocabulary, especially by grouping and naming, exploring the
months	meaning and sounds of new words.
	Uses language to imagine and recreate roles and experiences in play
	situations.
	Links statements and sticks to a main theme or intention. Links talk to erganize and elegify thinking ideas feelings and
	Uses talk to organise, sequence and clarify thinking, ideas, feelings and events.
	events.
Early	Introduces a storyline or narrative into their play. Children express themselves offectively showing awareness of listeners'.
Early	Children express themselves effectively, showing awareness of listeners'
Learning Goal	needs. They use past, present and future forms accurately when talking about events that have happened or are about to happen in the future.
Godi	They develop their own narratives and explanations by connecting ideas
	or events.
	OF GVEHIS.

Physical Development Moving and handling

Age Birth to 11 months	 Typical Behaviour Turns head in response to sounds and sights.
_	■ 10115 HEQQ II LESOOHSE TO SOOHQS OHQ SIQHIS.
1110111113	Gradually develops ability to hold up own head.
	 Makes movements with arms and legs which gradually becomes more
	controlled.
	 Rolls over from front to back, from back to front.
	 When lying on tummy becomes able to lift first head and then chest,
	, •
	supporting self with forearms and then straight arms.
	Watches and explores hands and feet, e.g. when lying on back lifts least into vertical position and groups feet.
	legs into vertical position and grasps feet.
	Reaches out for, touches and begins to hold objects.
	Explores objects with mouth, often picking up an object and holds it to
	the mouth.
8 to 20	Sits unsupported on the floor.
months	 When sitting, can lean forward to pick up small toys.
	 Pulls to standing, holding on to furniture or person for support.
	 Crawls, bottom shuffles or rolls continuously to move around.
	 Walks around furniture lifting one foot and stepping sideways (cruising),
	and walks with one or both hands held by an adult.
	Takes first few steps independently.
	 Passes toys from one hand to the other.
	Holds an object in each hand and brings them together in the middle,
	e.g. holds two blocks and bangs them together.
	Picks up small objects between thumb and fingers.
	Enjoys the sensory experience of making marks in damp sand, paste or
	paint.
	 Holds pen or crayon using a whole hand (palmar) grasp and makes
	random marks with different strokes.
16 to 26	Walks upstairs holding hand or adult.
months	 Comes downstairs backwards on knees (crawling).
1110111113	 Beginning to balance blocks to build a small tower.
	 Makes connections between their movement and the marks they
	make.
22 to 27	
22 to 36	Runs safely on whole foot.
months	Squats with steadiness to rest or play with an object on the ground,
	and rises to feet without using hands.
	Climbs confidently and is beginning to pull themselves up on nursery
	play climbing equipment.
	Can kick a large ball.
	Turns pages in a book, sometimes several at once.
	 Shows control in holding and using jugs to pour, hammers, books and
	mark-making tools.
	 Beginning to use three fingers (tripod grip) to hold writing tools.
	 Imitates drawing simple shapes such as circles and lines.
	 Walks upstairs or downstairs holding onto a rail two feet to a step.
	 May be beginning to show preference for dominant hand.
30 to 50	Moves freely and with pleasure and confidence in a range of ways,

40 to 60 months	 such as slithering, shuffling, rolling, crawling, walking running, jumping, skipping, sliding and hopping. Mounts stairs, steps or climbing equipment using alternative feet. Walks downstairs, two feel to each step while carrying a small object. Runs skilfully and negotiates space successfully, adjusting speed or direction to avoid obstacles. Can stand momentarily on one foot when shown. Can catch a large ball. Draws lines and circles using gross motor movements. Uses one-handed tools and equipment, e.g. makes snips in paper with child scissors. Holds pencil between thumb and two fingers, no longer using whole hand grasp. Holds pencil near point between first two fingers and thumb and uses it with good control. Experiments with different ways of moving. Jumps off an object and land appropriately. Negotiates space successfully when playing racing and chasing games with other children, adjusting speed or changing direction to avoid obstacles. Travels with confidence and skill around, under, over and through balancing and climbing equipment. Shows increasing control over an object in pushing, patting, throwing, catching or kicking it. Uses simple tools to effect changes to materials. Handles tools, objects, construction and malleable materials safely and with increasing control. Shows a preference for a dominant hand.
	 Shows a preference for a dominant hand. Begins to use anticlockwise movement and retrace vertical lines. Begins to form recognisable letters.
	 Uses a pencil and holds it effectively to form recognisable letters, most of which are correctly formed.
Early Learning Goal	Children show good control and co-ordination in large and small movements. They move confidently in a range of ways, safely negotiating space. They handle equipment and tools effectively, including pencils for writing.

Health and self-care

Age	Typical Behaviour
Birth to 11 months	 Responds to and thrives on warm, sensitive physical contact and care. Expresses discomfort, hunger or thirst.
	Anticipates food routines with interest.
8 to 20 months	 Holds own bottle or cup. Grasps finger foods and brings them to mouth. Attempts to use spoon, can guide towards mouth but food often falls off.
	 Can actively cooperate with nappy changing (lies still, holds legs up). Starts to communicate urination, bowel movement.

16 to 26 months	 Develops own likes and dislikes in food and drink. Willing to try new food textures and tastes. Holds cup with both hands and drinks without much spilling. Clearly communicates wet or soiled nappy or pants. Shows some awareness of bladder and bowel urges. Shoes awareness of what a potty or toilet is used for. Shows a desire to help with dressing/undressing and hygiene routines.
22 to 36 months	 Feeds self competently with spoon. Drinks well without spilling. Clearly communicates their need for potty or toilet. Beginning to recognise danger and seeks support of significant adults for help. Helps with clothing, e.g. puts on hat, unzips zipper on jacket, takes off unbuttoned shirt. Beginning to be independent in self-care, but still often needs adult support.
30 to 50 months	 Can tell adults when hungry or tired or when they want to rest or play. Observes the effects of activity on their bodies. Understands that equipment and tools have to be used safely. Gains more bowel and bladder control and can attend to toileting needs most of the time themselves. Can usually manage washing and drying hands. Dresses with help, e.g. puts arms into open-fronted coat or shirt when held up, pulls up own trousers, and pulls up zipper once it is fastened at the bottom.
40 to 60 months	 Eats a healthy range of foodstuffs and understands need for variety in food. Usually dry and clean during the day. Shows some understanding that good practices with regards to exercise, eating, sleeping and hygiene can contribute to good health. Shows understanding of the need for safety when tackling new challenges, and considers and manages some risks. Shows understanding of how to transport and store equipment safely. Practices some appropriate safety measures without direct supervision.
Early Learning Goal	Children know the importance for good health of physical exercise, and a healthy diet, and talks about ways to keep healthy and safe. They manage their own basic hygiene and personal needs successfully, including dressing and going to the toilet independently.

Personal, Social and Emotional Development Self-confidence and self-aware

Age	Typical Behaviour
Birth to 11 months	 Laughs and gurgles, e.g. shows pleasure at being tickled and other physical interactions. Uses voice, gesture, eye contact and facial expression to make contact with people and keep their attention.
8 to 20 months	 Enjoys finding own nose, eyes or tummy as part of naming games. Learns that own voice and actions have effects on others. Uses pointing with eye gaze to make requests, and to share an interest. Engage other person to help achieve a goal, e.g. to get an object out of reach.
16 to 26 months	 Explores new toys and environments, but 'checks in' regularly with familiar adult as and when needed. Gradually able to engage in pretend play with toys (supports child to understand their own thinking may be different from others). Demonstrates sense of self as an individual, e.g. wants to do things independently, says 'No' to adult.
22 to 36 months	 Separates from main carer with support and encouragement from a familiar adult. Expresses own preferences and interests.
30 to 50 months	 Can select and use activities and resources with help. Welcomes and values praise for what they have done. Enjoys responsibility of carrying out small tasks. Is more outgoing towards unfamiliar people and more confident in new social situations. Confident to talk to other children when playing, and will communicate freely about own home and community. Shows confidence in asking adults for help.
40 to 60 months	 Confidence to speak to others about own needs, wants interests and opinions. Can describe self in positive terms and talk about abilities.
Early Learning Goal	Children are confident to try new activities, and say why they like some activities more than others. They are confident to speak in a familiar group, will talk about their ideas and will choose the resources they need for their chosen activities. They say when they do or don't need help.

Managing feelings and behaviour

Age	Typical Behaviour
Birth to 11 months	 Is comforted by touch and people's faces and voices. Seeks physical and emotional comfort by snuggling into trusted adults. Calms from being upset when held, rocked, spoken or sung to with soothing voice. Shows a range of emotions such as pleasure, fear and excitement. Reacts emotionally to other people's emotions, e.g. smiles when smiles at and becomes distressed if hears another child crying.
8 to 20	• Uses familiar adults to share feelings such as excitement or pleasure,

months	 and for 'emotional refueling' when feeling tired, stressed or frustrated. Growing ability to soothe themselves, and may like to use a comfort object. Cooperates with caregiving experiences, e.g. dressing. Beginning to understand 'yes' and 'no' and some boundaries.
16 to 26 months	 Is aware of others' feelings, for example, looks concerned if hears crying or looks excited if hears a familiar happy voice. Growing sense of will and determination may result in feelings of anger and frustration which are difficult to handle, e.g. may have tantrums. Responds to a few appropriate boundaries, with encouragement and support.
	 Begins to learn that some things are theirs, some things are shared, and some things belong to other people.
22 to 36 months	 Seeks comfort from familiar adults when needed. Can express their own feelings such as sad, happy, cross, scared, worried.
	 Responds to the feelings and wishes of others. Aware that some actions can hurt or harm others. Tries to help or give comfort when others are distressed. Shows understanding and cooperates with some boundaries and routines.
	 Can inhibit own actions/behaviours, e.g. stop themselves from doing something they shouldn't do. Growing ability to distract self when upset, e.g. by engaging in a new play activity.
30 to 50 months	 Aware of own feelings, and knows that some actions and words can hurt others' feelings. Begins to accept the needs of others and can take turns and share resources, sometimes with support from others. Can usually tolerate delay when needs are not immediately met, and understands wishes may not always be met. Can usually adapt behaviour to different events, social situations and changes in routine.
40 to 60 months	 Understands that own actions affect other people, for example, becomes upset or tries to comfort another child when they realise they have upset them. Aware of the boundaries set, and of the behavioural expectations in the setting. Beginning to be able to negotiate and solve problems without aggression, e.g. when someone has taken their toy.
Early Learning Goal	Children talk about how they and others show feelings, talk about their own and others' behaviour and its consequences, and know that some behaviour is unacceptable. They work as part of a group or class, and understand and follow the rules. They adjust their behaviour to different situations, and take changes of routine in their stride.

Making relationships

Making rel	ationships
Age	Typical Behaviour
Birth to 11 months	 Enjoys the company of others and seeks contact with others from birth. Gazes at faces and copies facial movements, e.g. sticking out tongue, opening mouth and widening eyes. Responds when talked to, for example, moves arms and legs, changes facial expressions, moves body and makes mouth movements. Recognises and is most responsive to main carer's voice: face brightens, activity increases when familiar carer appears. Responds to what carer is paying attention to, e.g. following their gaze. Likes cuddles and being held: calms, snuggles in, smiles, gazes at carer's face or strokes carer's skin.
8 to 20 months	 Seeks to gain attention in a variety of ways, drawing others into social interaction. Builds relationships with special people. Is wary of unfamiliar people. Interacts with others and explores new situations when supported by familiar person. Shows interest in the activities of others and responds differently to children and adults, e.g. may be more interested in watching children that adults or may pay more attention when children talk to them.
16 to 26 months	 Plays alongside others. Uses a familiar adult as a secure base from which to explore independently in new environments, e.g. ventures away to play and interacts with others, but returns for a cuddle or reassurance if becomes anxious. Plays cooperatively with a familiar adult, e.g. rolling a ball back and forth.
22 to 36 months	 Interested in others' play and starting to join in. Seeks out others to share experiences. Shows affection and concern for people who are special to them. May form a special friendship with another child.
30 to 50 months	 Can play in a group, extending and elaborating play areas, e.g. building up a role-play activity with other children. Initiates play, offering cues to peers to join them. Keeps play going by responding to what others are saying or doing. Demonstrates friendly behaviour, initiating conversations and forming good relationships with peers and familiar adults.
40 to 60 months	 Initiates conversations, attends to and takes account of what others say. Explains own knowledge and understanding, and asks appropriate questions of others. Takes steps to resolve conflicts with other children, e.g. finding a compromise.
Early Learning Goal	Children play co-operatively, taking turns with others. They take account of one another's ideas about how to organise their activity. They show sensitivity to others' needs and feelings, and form positive relationships with adults and other children.

<u>Literacy -</u> Reading

Age	Typical Behaviour
Birth to 11	Enjoys looking at books and other printed material with familiar
months	people.
8 to 20	 Handles books and printed material with interest.
months	
16 to 26	 Interested in books and rhymes and may have favourites.
	initial estata in seeks and my mos and may have laveelines.
months	
22 to 36	 Has some favourite stories, rhymes, songs, poems or jingles.
months	 Repeats words or phrases from familiar stories.
	Fills in the missing word or phrase in a known rhyme, story or game,
00 1 50	e.g. 'Humpty Dumpty sat on a'.
30 to 50	 Enjoys rhyming and rhyming activities.
months	 Shows awareness of rhyme and alliteration.
	Recognises rhythm in spoken words.
	Listens to and joins in with stories and poems, one to one and also
	small groups.
	 Joins in with repeated refrains and anticipates key events and
	phrases in rhymes and stories.
	Beginning to be aware of the way stories are structured.
	Suggests how the story might end.
	 Listens to stories with increasing attention and recall.
	 Describes main story settings, events and principal characters.
	Shows interest in illustrations and print in books and print in the
	environment.
	 Recognises familiar words and signs such as own name and
	advertising logos.
	 Looks at books independently.
	Hands books carefully.
	•
	Knows information can be relayed in the form of print.
	 Holds books the correct way up and turns pages.
	 Knows that print carries meaning and in English, is read from left to
	right and top to bottom.
40 to 60	
	, , , , , , , , , , , , , , , , , , , ,
months	 Hears and says the initial sound in words.
	 Can segment the sounds in simple words and blend them together
	and knows which letters represent some of them.
	• Links sounds to letters, naming and sounding the letters of the
	alphabet.
	 Beginning to read words and simple sentences.
	 Uses vocabulary and forms of speech that are increasingly influenced
	by their experiences of books.
	 Enjoys an increasing range of books.
	 Knows that information can be retrieved from books and computers.
Early	Children read and understand simple sentences. They use phonic
Learning	knowledge to decode regular words and read them aloud accurately.
Goal	They also read some common irregular words. They demonstrate
Jour	
	understanding when talking with others about what they have read.

Writing

Age	Typical Behaviour
Birth to 11 months 8 to 20 months 16 to 26 months	 Children's later writing is based on skills and understandings which they develop as babies and toddlers. Before they can write, they need to learn to use spoken language to communicate. Later they learn to write down the words they can say. Early mark-making is not the same as writing. It is a sensory and physical experience for babies and toddlers, which they do not yet connect to forming symbols which can communicate meaning.
22 to 36 months	Distinguishes between the different marks they make.
30 to 50 months	 Sometimes gives meaning to marks as they draw and paints. Ascribes meaning to marks that they see in different places.
40 to 60 months	 Gives meaning to marks they make as they draw, write and paint. Begins to break to flow of speech into words. Can segment the sounds in simple words and blend them together. Links sounds to letters, naming and sounding the letters of the alphabet. Uses some clearly identifiable letter to communicate meaning, representing some sounds correctly and in sequence. Writes own name and other things such as labels, captions. Attempts to write short sentences in meaningful contexts.
Early Learning Goal	Children use their phonic knowledge to write words in ways which match their spoken sounds. They also write some irregular common words. They write simple sentences which can be read by themselves and others. Some words are spelt correctly and others are phonetically plausible.

Mathematics Numbers

Age	Typical Behaviour
Birth to 11 months	 Notices changes in number of objects/images or sounds in groups of up to 3.
8 to 20 months	 Develops an awareness of number games through their enjoyment of action rhymes and songs that relate to their experience of number. Has some understanding that things exist, even when out of sight.
16 to 26 months	 Knows that things exist, even when out of sight. Beginning to organize and categorise objects, e.g. putting all the teddy bears together or teddies and cars in separate piles. Says some counting words randomly.
22 to 36 months	 Selects a small number of objects from a group when asked, for example, 'please give me one', 'please give me two'. Recites some number names in sequence. Creates and experiments with symbols and marks representing ideas and number. Begins to make comparisons between quantities. Uses some language of quantities, such as 'more' and 'a lot'. Knows that a group of things changes in quantity when something is added or taken away.
30 to 50 months	 Uses some number names and number language spontaneously. Uses some number names accurately in play.

- Recites numbers in order to 10.
- Knows that numbers identify how many objects are in a set.
- Beginning to represent numbers using fingers, marks on paper or pictures.
- Sometimes matches numeral and quantity correctly.
- Shows curiosity about numbers by offering comments or asking questions.
- Compares two groups of objects, saying when they have the same number.
- Shows an interest in numbers problems.
- Separates a group of objects, saying when they have the same number.
- Shows an interest in number problems.
- Separates a group of three or four objects in different ways beginning to recognise that the total is still the same.
- Shows an interest in numerals in the environment.
- Shows an interest in representing numbers.
- Realises not only objects, but anything can be counted, including steps, claps or jumps.

40 to 60 months

- Recognise some numbers or personal experience.
- Recognises numerals 1 to 5.
- Counts up to three or four objects by saying one numbers name for each item.
- Counts actions or objects which cannot be moved.
- Counts objects to 10, and beginning to count beyond 10.
- Counts out up to six objects from a larger group.
- Selects the correct numeral to represent 1 to 5, then 1 to 10 objects.
- Counts an irregular arrangement of up to ten objects.
- Estimates how many objects they can see and checks by counting them.
- Uses the language of 'more' and 'fewer' to compare two sets of objects.
- Finds the total number of items in two groups by counting all of them.
- Says the number that is one more than a given number.
- Finds the total number of items in two groups by counting all of them.
- Says the number that is one more than a given number.
- Finds one more or one less from a group of up to five objects, then ten objects.
- In practical activities and discussion, beginning to use the vocabulary involved in adding and subtracting.
- Records, using marks that they can interpret and explain.
- Begins to identify own mathematical problems based on own interests and fascinations.

Early Learning Goal

Children count reliably with numbers from 1 to 20, place them in order and say which number is one more than a given number. Using quantities and objects, they add and subtract two single- digit numbers and count on or back to find the answer. They solve problems, including doubling, halving and sharing.

Shape, space and measures

snape, spc	ace and measures
Age	Typical Behaviour
Birth to 11 months	 Babies' early awareness of shape, space and measure grows from their sensory awareness and opportunities to observe objects and their movements, and to play and explore.
8 to 20 months	 Recognises big things and small things in meaningful contexts. Gets to know and enjoy daily routines, such as getting-up time, mealtimes, nappy time and bedtime.
16 to 26 months	 Attempts, sometimes successfully, to fit shapes into spaces on inset boards or jigsaw puzzles. Uses blocks to create their own simple structures and arrangements. Enjoys filling and emptying containers. Associates a sequence of actions with daily routines. Beginning to understand that things might happen 'now'.
22 to 36 months	 Notices simple shapes and patterns in pictures. Beginning to categorise objects according to properties such as shape or size. Begins to use the language of size. Understands some talk about immediate past and future, e.g. 'before', 'later' or 'soon'. Anticipates specific time-based events such as mealtimes of home time.
30 to 50 months	 Shows and interest in shape and space by playing with shapes or making arrangements with objects. Shows awareness of similarities of shapes in the environment. Uses positional language. Shows interest in shape by sustained construction activity or by talking about shapes or arrangements. Shows interests in shapes in the environment. Uses shapes appropriately for tasks. Beginning to talk about the shapes of everyday objects, e.g. 'round' and 'tall'.
40 to 60 months	 Beginning to use mathematical names for 'solid' 3D shapes and 'flat' 2D shapes, and mathematical terms to describe shapes. Selects a particular named shape. Can describe their relative position such as 'behind' or 'next to'. Orders two or three items by length or height. Orders two items by weight or capacity. Uses familiar objects and common shapes to create and recreate patterns and build models. Uses everyday language to relate to time. Beginning to use everyday language related to money. Orders and sequences familiar events. Measures short periods of time in simple ways.
Early Learning Goal	Children use everyday language to talk about size, weight, capacity, position, distance, time and money to compare quantities and objects and to solve problems. They recognise, create and describe patterns. They explore characteristics of everyday objects and shapes and can use

Understanding the World

People and communities

Age	Typical Behaviour
Birth to 11 months	 The beginnings of understanding of people and communities lie in early attachment and other relationships.
8 to 20 months	
16 to 26 months	 Is curious about people and shows interest in stories about themselves and their family. Enjoys pictures and stories about themselves, their families and other
	people.
22 to 36 months	 Has a sense of own immediate family and relations. In pretend play, imitates everyday actions and events from own family and cultural background, e.g. making and drinking tea. Beginning to have their own friends. Learns that they have similarities and differences that connect them to, and distinguish them from, others.
30 to 50 months	 Shows interest in the lives of people who are familiar to them. Remembers and talks about significant events in their own experiences. Recognises and describes special times or events for family or friends. Shows interest in different occupations and ways of life. Knows some of the things that make them unique, and can talk about some of the similarities and differences in relation to friends or family.
40 to 60 months	Enjoys joining in with family customs and routines.
Early Learning Goal	Children talk about past and present events in their own lives and in the lives of family members. They know that other children don't always enjoy the same things, and are sensitive to this. They know about similarities and differences between themselves and others, and among families, communities and traditions.

The World

Age	Typical Behaviour
Birth to 11 months	 Moves eyes, then head, to follow moving objects. Reacts with abrupt change when a face or object suddenly disappears from view. Looks round a room with interest; visually scans environment for novel interesting objects and events. Smiles with pleasure at recognisable playthings. Repeats actions that have an effect, e.g. kicking or hitting a mobile or shaking a rattle.
8 to 20 months	 Closely observes what animals, people and vehicles do. Watches toy being hidden and tries to find it. Looks for dropped objects.

	 Becomes absorbed in combining object, e.g. banging two objects or placing objects into containers. Knows things are used in different ways, e.g. a ball for rolling or throwing, a tor car for pushing.
16 to 26 months	 Explores objects by linking together for different approaches; shaking, hitting, looking, feeling, tasting, mouthing, pulling, turning and poking. Remembers where objects belong. Matches parts of objects that fit together, e.g. puts lid on Teapot.
22 to 36 months	 Enjoys playing with small-world models such as a farm, a garage, or a train track. Notices detailed features of objects in their environment.
30 to 50 months	 Comments and asks questions about aspects of their familiar world such as the place where they live or the natural world. Can talk about some of the things that have observed such as plants, animals, natural and found objects. Talks about why things happen and how things work. Developing and understanding or growth, decay and changes over time. Shows care and concern for living things and the environment.
40 to 60 months	Looks closely at similarities, differences, patterns and change.
Early Learning Goal	Children know about similarities and differences in relation to places, objects, materials and living things. They talk about the features of their own immediate environment and how environments might vary from one another. They make observations of animals and plants and explain why some things occur, and talk about changes.

Technology

Age	Typical Behaviour
Birth to 11 months 8 to 20 months	The beginnings of understanding technology lie in babies exploring and making sense of objects and how they behave.
16 to 26 months	 Anticipates repeated sounds, sights and actions, e.g. when an adult demonstrates an action toy several times. Shows interest in toys with buttons, flaps and simple mechanisms and beginning to learn to operate them.
22 to 36 months	 Seeks to acquire basic skills in turning on and operating equipment. Operates mechanical toys, e.g. turns the knob on a wind-up toy or pulls back on a friction car.
30 to 50 months	 Knows how to operate simple equipment. Shows an interest in technological toys with knobs or pulleys, or real objects. Shows skill in making toys work by pressing parts or lifting flaps to achieve effects such as sound, movements or new images. Knows that information can be retrieved from computers.
40 to 60 months	 Completes a simple program on a computer. Interacts with age-appropriate computer software.

Early	Children recognise that a range of technology is used in places such as
Learning	homes and schools. They select and use technology for particular
Goal	purposes.

Expressive Arts and DesignExploring and using media and materials

Exploring and using media and materials		
Age	Typical Behaviour	
Birth to 11	Babies explore media and materials as part of their exploration of the	
months	world around them.	
8 to 20	Explores and experiments with a range of media through sensory	
months	exploration, and using whole body.	
	Move their whole bodies to sounds they enjoy, such as music or a	
16 to 26	regular beat.	
months	Imitates and improvises actions they have observed, e.g. clapping or	
	waving.	
	Begins to move to music, listen to or join in rhymes or songs.	
	Notices and is interested in the effects of making movements which	
	leave marks.	
22 to 36	Joins in singing favourite songs.	
months	Creates sounds by banging, shaking, tapping or blowing.	
	Shows an interest in the way musical instruments sound.	
	Experiments with blocks, colours and marks.	
30 to 50	Enjoys joining in with dancing and ring games.	
months	Sings a few familiar songs.	
	Beginning to move rhythmically.	
	Imitates movement in response to music.	
	Taps out simple repeated rhythms.	
	Explores and learns how sounds can be changed.	
	Explored colour and how colours can be changed.	
	Understands that they can use lines to enclose a space, and then	
	begin to use these shapes to represent objects.	
	Beginning to be interested in and describe the texture of things.	
	Uses various construction materials.	
	Beginning to construct, stacking blocks vertically and horizontally,	
	making enclosures and creating spaces.	
	Joins construction pieces together to build and balance. Particle to the standard for the standard particle and the	
40 10 10	Realises tools can be used for a purpose. Regime to build a regarding of appropriate days are all days	
40 to 60	Begins to build a repertoire of songs and dances. Final and the additional state of instruments.	
months	Explores the different sounds of instruments. Final area with the present and with any theory pairs and a virtual and the present and	
	Explores what happens when they mix colours. Figure 1 in a set of the s	
	Experiments to create different textures. Understands that different modificacy, he combined to exact now.	
	 Understands that different media can be combined to create new effects. 	
	 Manipulates materials to achieve a planned effect. 	
	 Constructs with a purpose in mind, using a variety of resources. 	
	 Uses simple tools and techniques competently and appropriately. 	
	 Selects appropriate resources and adapts work where necessary. 	
	 Selects appropriate resources and dadpts work where necessary. Selects tools and techniques needed to shape, assemble and join 	
	- 30,000 1000 and 100millions neoded to shape, assemble and join	

	materials they are using.
Early Learning Goal	Children sing songs, make music and dance, and experiment with ways of changing them. They safely use and explore a variety of materials, tools and techniques, experimenting with colour, design, texture, form and function.

Being imaginative

Age	Typical Behaviour
Birth to 11 months 8 to 20 months	Babies and toddlers need to explore the world and develop a range of ways to communicate before they can express their own ideas through arts and design.
16 to 26 months	 Expresses self through physical action and sound. Pretends that one object represents another, especially when objects have characteristics in common.
22 to 36 months	 Beginning to use representation to communicate, e.g. drawing a line and saying 'That's me'. Beginning to make-believe by pretending.
30 to 50 months	 Developing preferences for forms of expression. Uses movement to express feelings. Creates movement in response to music. Sings to self and makes up simple songs. Make up rhythms. Notices what adults do, imitating what is observed and then doing it spontaneously when the adult is not there. Engages in imaginative role-play based on own first-hand experiences. Builds stories around toys, e.g. farm animals needing rescue from an armchair 'cliff'. Uses available resources to create props to support role-play. Captures experiences and responses with a range of media, such as music, dance and paint and other materials or words.
40 to 60 months	 Create simple representations of events, people and objects. Initiates new combinations of movement and gesture in order to express and respond to feelings, ideas and experiences. Chooses particular colours to use for a purpose. Introduces a storyline or narrative into their play. Plays alongside other children who are engaged in the same theme. Plays cooperatively as part of a group to develop and act out a narrative.
Early Learning Goal	Children use what they have learnt about media and materials in original ways, thinking about uses and purposes. They represent their own ideas, thoughts and feelings through design and technology, art, music, dance, role play and stories.

Early Learning Goals Overview

COMMUNICATION AND LANGUAGE

ELG 01 Listening and attention

Expected - Children listen attentively in a range of situations. They listen to stories, accurately anticipating key events and respond to what they hear with relevant comments, questions or actions. They give their attention to what others say and respond appropriately, while engaged in another activity.

Exceeding – Children listen to instructions and follow them accurately, asking for clarification if necessary. They listen attentively with sustained concentration to follow a story without pictures or props and can listen in a larger group, for example, at assembly.

ELG 02 Understanding

Expected - Children follow instructions involving several ideas or actions. They answer 'how' and 'why' questions about their experiences and in response to stories or events.

Exceeding - After listening to stories children can express views about events or characters in the story and answer questions about why things happened. They can carry out instructions which contain several parts in a sequence.

ELG 03 Speaking

Expected - Children express themselves effectively, showing awareness of listeners' needs. They use past, present and future forms accurately when talking about events that have happened or are to happen in the future. They develop their own narratives and explanations by connecting ideas or events.

Exceeding – Children show some awareness of the listener by making changes to language and non-verbal features. They recount experiences and imagine possibilities, often connecting ideas. They use a range of vocabulary in imaginative ways to add information, express ideas or explain or justify actions or events.

PHYSICAL DEVELOPMENT

ELG 04 Moving and handling

Expected - Children show good control and co-ordination in large and small movements. They move confidently in a range of ways, safely negotiating space. They handle equipment and tools effectively, including pencils for writing.

Exceeding - Children can hop confidently and skip in time to music. They hold paper in position and use their preferred hand for writing, using correct pencil grip. They are beginning to be able to write on lines and control letter size.

ELG 05 Health and self-care

Expected - Children know the importance for good health of physical exercise, and a healthy diet, and talk about ways to keep healthy and safe. They manage their own basic hygiene and personal needs successfully, including dressing and going to the toilet independently.

Exceeding – Children know about and can make healthy choices in relation to healthy eating and exercise. They can dress and undress independently, successfully managing fastening button or laces.

PERSONAL, SOCIAL AND EMOTIONAL DEVELOPMENT

ELG 06 Self-confidence and self-awareness

Expected - Children are confident to try new activities, and say why they like some activities more than others. They are confident to speak in a familiar group, will talk about their ideas, and will choose the resources they need for their chosen activities. They say when they do or don't need help.

Exceeding – Children are confident to speak to class group. They can talk about things they enjoy, are good at, and about the things they don't find easy. They are resourceful in finding support when they need help or information. They can talk about plans they have made to carry out activities and what they might change if they were to repeat them.

ELG 07 Managing feelings and behaviour

Expected - Children talk about how they and others show feelings, talk about their own and others' behaviour, and its consequences, and know that some behaviour is unacceptable. They work as part of a group or class, and understand and follow the rules. They adjust their behaviour to different situations, and take changes of routine in their stride.

Exceeding - Children know some ways to manage their feelings and are beginning to use these to maintain control. They can listen to each other's suggestions and plan how to achieve an outcome without adult help. They know when and how to stand up for themselves appropriately. They can stop and think before acting and they can wait for things they want.

ELG08 Making relationships

Expected - Children play co-operatively, taking turns with others. They take account of one another's ideas about how to organise their activity. They show sensitivity to others' needs and feelings, and form positive relationships with adults and other children.

Exceeding - Children play group games with rules. They understand someone else's point of view can be different from theirs. They resolve minor disagreements through listening to each other to come up with a fair solution. They understand what bullying is and that it is unacceptable behaviour.

LITERACY

ELG 09 Reading

Expected - Children read and understand simple sentences. They use phonic knowledge to decode regular words and read them aloud accurately. They also read some common irregular words. They demonstrate understanding when talking with others about what they have read.

Exceeding - Children can read phonically regular words of more than one syllable as well as many irregular but high frequency words. They use phonic, semantic and syntactic knowledge to understand unfamiliar vocabulary. Can describe the main events in simple stories they have read.

ELG 10 Writing

Expected - Children use their phonic knowledge to write words in ways which match their spoken sounds. They also write some irregular common words. They write simple sentences which can be read by themselves and others. Some words are spelt correctly and others are phonetically plausible.

Exceeding – Children can spell phonically regular words of more than one syllable as well as many irregular but high frequency words. They use key features of narrative in their own writing.

MATHEMATICS

ELG 11 Numbers

Expected - Children count reliably with numbers from one to 20, place them in order and say which number is one more or one less than a given number. Using quantities and objects, they add and subtract two single-digit numbers and count on or back to find the answer. They solve problems, including doubling, halving and sharing.

Exceeding - Children estimate a number of objects and check quantities by counting up to 20. They solve practical problems that involve combining groups of 2, 5 or 10 or sharing into equal groups.

ELG 12 Shape, space and measures

Expected - Children use everyday language to talk about size, weight, capacity, position, distance, time and money to compare quantities and objects and to solve problems. They recognise, create and describe patterns. They explore characteristics of everyday objects and shapes and use mathematical language to describe them.

Exceeding – Children estimate, measure, weigh and compare and order objects and talk about properties, position and time.

UNDERSTANDING THE WORLD

ELG 13 People and communities

Expected - Children talk about past and present events in their own lives and in the lives of family members. They know that other children don't always enjoy the same things, and are sensitive to this. They know about similarities and differences between themselves and others, and among families, communities and traditions.

Exceeding – Children know the difference between past and present events in their own lives and some reasons why people's lives were different in the past. They know that others have different likes and dislikes and that they may be good at different things. They understand that different people have different beliefs, attitudes, customs and traditions and why it is important to treat them with respect.

ELG 14 The world

Expected - Children know about similarities and differences in relation to places, objects, materials and living things. They talk about the features of their own immediate environment and how environments might vary from one another. They make observations of animals and plants and explain why some things occur, and talk about changes.

Exceeding - Children know that the environment and living things are influenced by human activity. They can describe some actions which people in their own community do that help to maintain the area that they live in. They know the properties of some materials and can suggest some of the purposes they are used for. They are familiar with basic scientific concepts such as floating, sinking, experimentation.

ELG 15 Technology

Expected - Children recognise that a range of technology is used in places such as homes and schools. They select and use technology for particular purposes.

Exceeding – Children find out about and use a range of everyday technology. They select appropriate applications that support an identified need – for example in deciding best to make a record of a special event in their lives, such as a journey on a steam train.

EXPRESSIVE ARTS AND DESIGN

ELG 16 Exploring and Using Media and Materials

Expected - Children sing songs, make music and dance, and experiment with ways of changing them. They safely use and explore a variety of materials, tools and techniques, experimenting with colour, design, texture, form and function.

Exceeding – Children develop their own ideas through selecting and using materials and working on processes that interest them. Through their explorations they find out and make decisions about how media and materials can be combined and changed.

ELG 17 Being Imaginative

Expected - Children use what they have learnt about media and materials in original ways, thinking about uses and purposes. They represent their own ideas, thoughts and feelings through design and technology, art, music, dance, role play and stories.

Exceeding – Children talk about the ideas and processes which have lead them to make music, designs, images or products. They can talk about features of their own and others work, recognising the differences between them and the strengths of others.